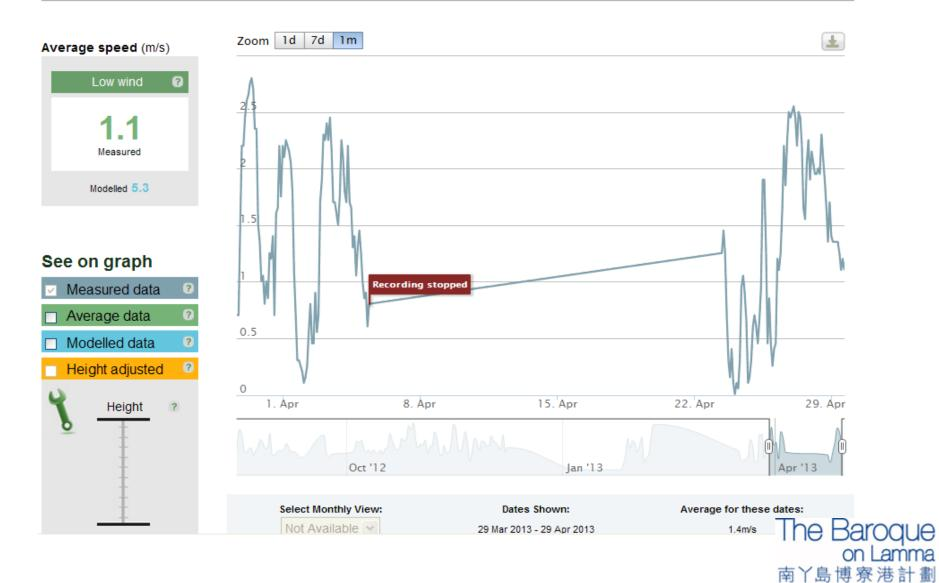
Data recorded by Power Predictor

Apr 2013



Wind Data

Take a look at your wind speed




Wind Direction

What is the prevailing wind? How often does it change?

chart by amcharts.com

Prevailing direction



Directions

N	4.3%
NE	9.9%
Е	14.1%
SE	20.7%
S	22.7%
SW	9.6%
W	8.5%
NW	10.4%




Solar Data

See how the solar irradiation varies

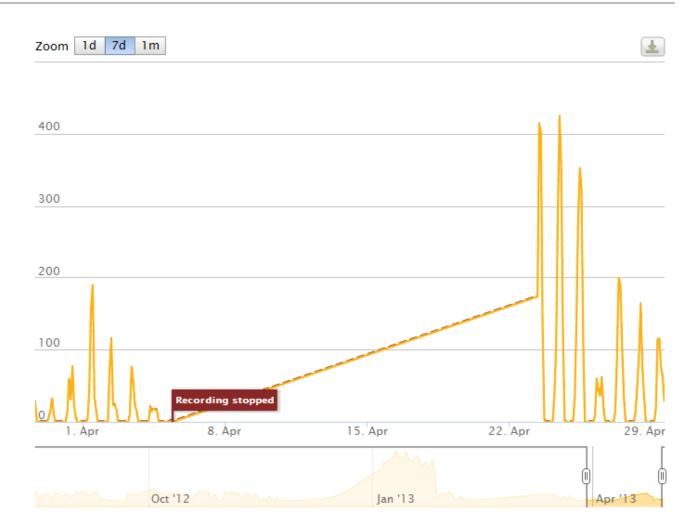
Average solar (W/m2)



See on graph









Please stay tuned for May's data! Thank you!!

